

THE SENATE COMMITTEE ON FINANCE

Fiscal Year 2019 General Revenue Collections

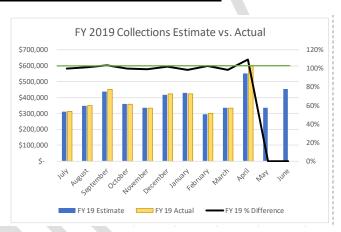
April 2019





General Revenue Year to Date Snapshot

	FY 19									
	Estimate		Actual		Difference		% Difference			
July	\$	313,716	\$	313,605	\$	(111)	100%			
August	\$	346,950	\$	352,280	\$	5,330	102%			
September	\$	438,230	\$	452,908	\$	14,678	103%			
October	\$	359,837	\$	359,160	\$	(677)	100%			
November	\$	335,860	\$	333,641	\$	(2,219)	99%			
December	\$	415,763	\$	422,995	\$	7,232	102%			
January	\$	428,432	\$	422,335	\$	(6,097)	99%			
February	\$	293,815	\$	302,822	\$	9,007	103%			
March	\$	336,794	\$	333,001	\$	(3,793)	99%			
April	\$	551,069	\$	604,695	\$	53,626	110%			
May	\$	334,513	\$		\$	(334,513)	0%			
June	\$	452,854	\$	-	\$	(452,854)	0%			
* all numbers in thousands										
Totals	\$4	,607,833	\$3,897,442		\$	(710,391)	85%			



General Revenue

General Revenue collections for April totaled \$604,695,041, **exceeding** the monthly estimate of \$551,069,000 by \$53,626,041. Bringing the total year to date General Revenue collections to \$3,897,442,574.

<u>Fiscal Year 2019 YTD Estimate</u> **\$3,820,466,000**

<u>Fiscal Year 2019 YTD Collections</u> **\$3,897,442,574**

Fiscal Year 2019 YTD Performance **Exceeding** estimates by \$76,976,574



As of the end of April the state has collected 85% of its total estimated yearly revenue of \$4,607,833,000. At this time, the state should have collected 81% of its yearly revenue. This current trend puts the state **on track** for meeting yearly revenue estimates. The Governor increased General Revenue estimates by \$142,000,000 on January 9, 2019, and again on March 6, 2019, by \$25,910,000.

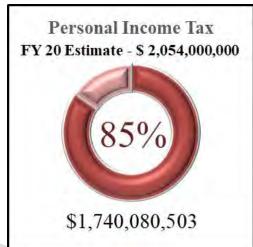
Personal Income Tax

Personal income tax (PIT) collections for the month were \$333,190,222. This figure is \$25,290,222 **above** the April estimate of \$307,900,000. The total year to date personal income tax collections for fiscal year 2019 are \$1,740,080,503.

<u>Fiscal Year 2019 PIT YTD Estimate</u> **\$1,675,300,000**

<u>Fiscal Year 2019 PIT YTD Collections</u> **\$1,740,080,503**

Fiscal Year 2019 PIT YTD Performance **Exceeding** estimates by **\$64,780,503**



As of the end of April the state has collected 85% of its total estimated PIT yearly collections of \$2,004,000,000. At this time the state should have collected 82% of its PIT yearly collections. This current trend puts the state **on track** for meeting the PIT yearly collections estimate. On January 9, 2019 the Governor increased the yearly Personal Income Tax estimate by \$50,000,000.

Severance Tax

Severance tax collections for April were \$46,397,560. This figure is \$11,097,560 **above** the monthly estimate of \$35,300,000. Total severance tax collections for fiscal year 2019 are \$367,185,590.

Fiscal Year 2019 YTD Severance Tax Estimate \$348,200,000

Fiscal Year 2019 YTD Severance Tax Collections **\$367,185,590**

Fiscal Year 2019 Severance Tax YTD Performance **Exceeding** estimates by **\$18,985,590**



As of the end of April the state has collected 87% of its total yearly collections of \$361,7000,000. At this time the state should have collected 67% of its yearly severance tax collections. This current trend puts the state **on track** for meeting the yearly severance tax collection estimate. On January 9, 2019 the Governor increased the yearly Severance Tax estimate by \$57,000,000.

Other Notable Collections

Consumer Sales and Service Tax collections for the month were \$2,556,706 **above** the April estimate of \$98,000,000 at \$100,556,706.

Tobacco Products Tax collections for April were \$13,307,010. These collections were **below** the monthly estimate of \$13,900,000 by \$592,990.

Rainy Day Funds

Revenue Shortfall Reserve Fund (Rainy Day A) balance as of April 30, 2019 is \$294,772,756

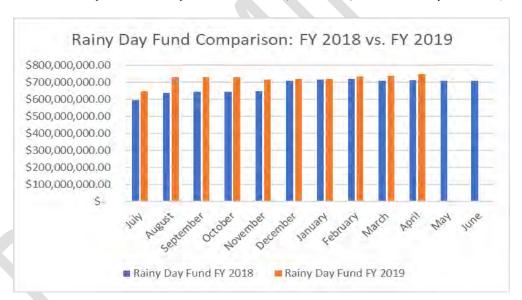
Revenue Shortfall Reserve Fund (Rainy Day A) same time last year: \$269,001,856

Revenue Shortfall Reserve Fund – Part B (Rainy Day B) balance as of April 30, 2019 is \$451,710,071

Revenue Shortfall Reserve Fund - Part B (Rainy Day B) balance same time last year: \$441,865,378

Total Balance of Revenue Shortfall Reserve Funds (Funds A+B) as of April 30, 2019: \$746,482,827

Total Balance of Revenue Shortfall Reserve Funds (Funds A+B) same time last year: \$710,867,234



Addition copies of this document may be requested by emailing senate.finance@wvsenate.gov

Follow the Senate Finance Committee on Twitter @WVSenFin.

^{*}Numbers in this report are rounded

^{**} These numbers are preliminary, as reported through the WVOasis system on May 1, 2019, and have not been formally released by the Governor's Budget Office.



SENATE COMMITTEE ON FINANCE


FISCAL YEAR 2019

General Revenue Collections as of April 30, 2019

Prepared by: Chris DeWitte, Budget Analyst &
Ben Agsten, Budget Analyst
Follow the Senate Finance Committee on Twitter @WVSenFin

Would you like to receive a copy of this report each month? Please submit your request to Senate.Finance@wvsenate.gov





\$53.6M

ABOVE

ESTIMATE

April 2019 collections of \$604,695,041 were <u>above</u> estimate by \$53,626,041 bringing the total fiscal year to date collections of General Revenue to \$76,979,574* <u>above</u> estimate for the 2019 Fiscal Year.

*On January 9, 2019 the Governor raised the FY2019

Revenue estimate by \$142,000,000. On March 6, 2019

The Governor raised estimates by \$25,913,000.

FY 2019 Fiscal Year-to-Date

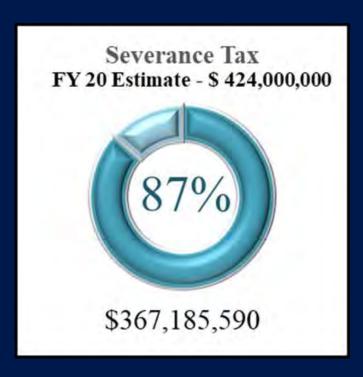


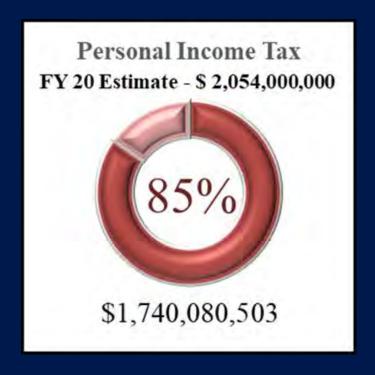
April General Revenue Fund collections of \$604,695,041 were <u>above</u> the April estimate by \$53,626,041 at month end (April Estimate \$551,069,000).

As of April 30, 2019 the 2019 Fiscal Year-to-date collections ended <u>above</u> the fiscal year-to-date estimate by \$76,976,574.

- The Fiscal Year 2019 Estimate (July 1, 2018 June 30, 2019) is \$4,607,833,000.
- The 2019 Fiscal Year-to-date Estimate (July 1, 2018 April 30, 2019) is \$3,820,466,000.
- Total fiscal year-to-date collections of \$3,897,442,574 are \$76,976,574, above at the end of April.

Revenue Collections Snapshot





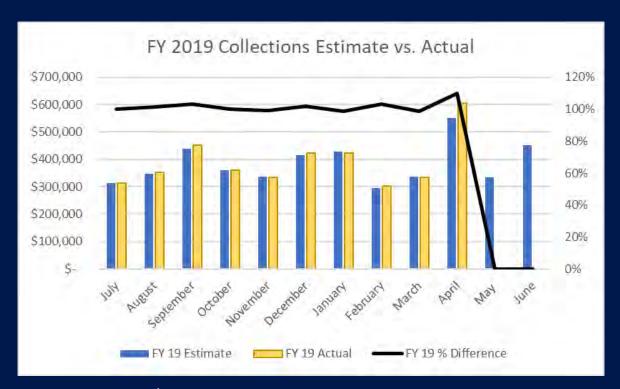
SEVERANCE TAXES

- April 2019 Severance Tax collections were \$11,097,560 <u>above</u> the April estimate of \$35,300,000 at \$46,397,560.
- Severance Tax Fiscal Year-to-date collections are now <u>above</u> estimate by \$18,985,590.

PERSONAL INCOME TAXES

- Personal Income Tax collections were <u>above</u> the April estimate of \$307,900,000 at \$333,190,222 for the month.
- Personal Income Tax fiscal year-to-date collections are now <u>above</u> estimate by \$64,780,503.

FY 2019 Monthly Collections vs. Estimate

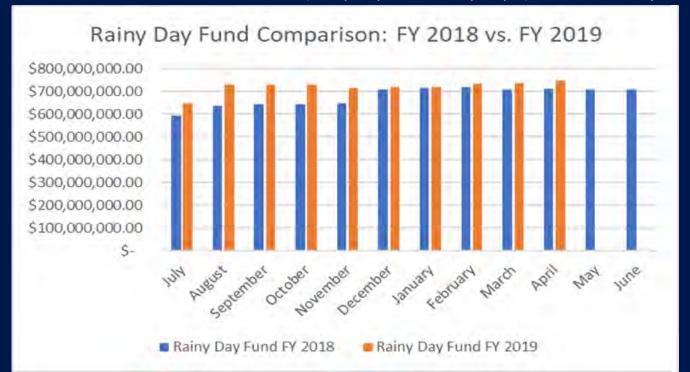


- July Collections were \$32.4 Million above estimate
- August Collections were \$33.4 Million above estimate
- September Collections were \$55.0 Million above estimate
- October Collections were \$2.4 Million above estimate
- November Collections were \$18.8 Million above estimate
- December Collections were \$44.8 Million above estimate
- January Collections were \$3.0 Million below estimate
- February Collections were \$9.0 Million above estimate
- March Collections were \$3.0 Million below estimate
- April Collections were \$53.6 Million above estimate

RAINY DAY FUNDS

[Current statute allows the Governor until October 31 each year, to borrow up to one and one-half percent of the General Revenue estimate for the fiscal year in which the funds are to be borrowed (FY2019), or the amount the Governor determines is necessary to make timely payment of the state's obligations, whichever is less. Any funds borrowed are repaid, without interest, and redeposited to the credit of the Revenue Shortfall Reserve Fund (Rainy Day Fund) within ninety days.] The Governor borrowed from the Rainy Day Fund (Executive Order 15-18) and transferred to the General Revenue fund, based on his statutory ability, \$60 Million to pay state obligations during the switch from one fiscal year (FY2018) to the next (FY2019).

- Revenue Shortfall Reserve Fund (Rainy Day A) balance as of April 30, 2019 is \$294,772,756
 - Revenue Shortfall Reserve Fund (Rainy Day A) same time last year: \$269,001,856
- Revenue Shortfall Reserve Fund Part B (Rainy Day B) balance as of April 30, 2019 is \$451,710,071
 - Revenue Shortfall Reserve Fund Part B (Rainy Day A) balance same time last year: \$441,865,378
- Total Balance of Revenue Shortfall Reserve Funds (Rainy Day A and Rainy Day B) as of April 30, 2019: \$746,482,827
 - Total Balance of Revenue Shortfall Reserve Funds (Rainy Day A and Rainy Day B) same time last year: \$710,867,234



Run Date: 05/01/2019 Run Time: 10:43:47 AM

General Revenue											
Rev		Net Prior	Current Month	Current Month	Current Month	Current					
Grp	Description	Month YTD	Gross Revenue	Refunds	Net	YTD Revenue					
01	BUSINESS & OCCUPATION TAX	84,495,117.21	17,198,761.46		17,198,761.46	101,693,878.6					
02	CONSUMER SALES & USE TAX	1,001,549,052.17	101,488,800.01	932,093.65	100,556,706.36	1,102,105,758.5					
03	PERSONAL INCOME TAX	1,406,890,282.77	378,846,982.09	45,656,760.44	333,190,221.65	1,740,080,504.4					
04	LIQUOR PROFIT TRANSFERS	15,284,993.55	2,009,850.00		2,009,850	17,294,843.5					
06	BEER TAX & LICENSES	5,069,435.50	639,239.46	1,200.00	638,039.46	5,707,474.9					
07	TOBACCO PRODUCTS TAX	126,946,954.50	13,312,110.29	5,100.05	13,307,010.24	140,253,964.7					
09	BUSINESS FRANCHISE FEES	566,695.49	65,130.87	2,154.88	62,975.99	629,671.4					
10	CHARTER TAX	8,446.50	324.98		324.98	8,771.4					
11	PROPERTY TRANSFER TAX	9,739,635.25	901,243.20		901,243.2	10,640,878.4					
12	PROPERTY TAX	5,998,947.97	558,657.13		558,657.13	6,557,605.1					
13	CASH FLOW TRANSFER										
14	INSURANCE TAX	98,366,961.24	29,853,555.29	6,000.00	29,847,555.29	128,214,516.5					
15	DEPARTMENTAL COLLECTIONS	18,723,961.90	1,223,967.60	32.50	1,223,935.1	19,947,897.0					
16	CORP INC & BUS FRANCHISE	104,732,777.51	46,381,759.15	1,146,593.02	45,235,166.13	149,967,943.6					
17	MISCELLANEOUS	7,312,605.14	345,866.99		345,866.99	7,658,472.1					
18	MISCELLANEOUS TRANSFERS	2,021,471.00	31,850.00		31,850	2,053,321.0					
19	INTEREST INCOME	16,781,786.58	4,099,484.84		4,099,484.84	20,881,271.4					
20	VIDEO LOTTERY TRANSFERS	298,131.08	13,174.08		13,174.08	311,305.1					
21	SEVERANCE TAX	320,787,931.40	46,404,810.70	7,551.17	46,397,259.53	367,185,190.9					
24	SPECIAL REVENUE TRANSFERS	17,123,326.89				17,123,326.8					
25	HB 102 LOTTERY TRANSFERS	46,893,526.99	9,076,958.23		9,076,958.23	55,970,485.2					
27	REFUNDABLE CREDIT REIMB LTY	3,155,495.00				3,155,495.0					
otal	'	\$3,292,747,535.64	\$652,452,526.37	\$47,757,485.71	\$604,695,040.66	\$3,897,442,576.3					