

STATE OF THE TOURISM INDUSTRY

§5B-2I-4(h)

The West Virginia Department of Tourism shall submit a report annually to the Governor and the Legislature about the development of the tourism industry in the state and the necessary funding required by the state to continue the development of the tourism industry.

almost heaven

TOURISM'S ECONOMIC IMPACT IN WV IS AT AN ALL-TIME HIGH




\$4.9 BILLION
IN TRAVELER SPENDING



\$1.3 BILLION
IN EARNINGS



44,400
TOURISM-SUPPORTED JOBS



\$754 MILLION
IN TAX REVENUE GENERATED

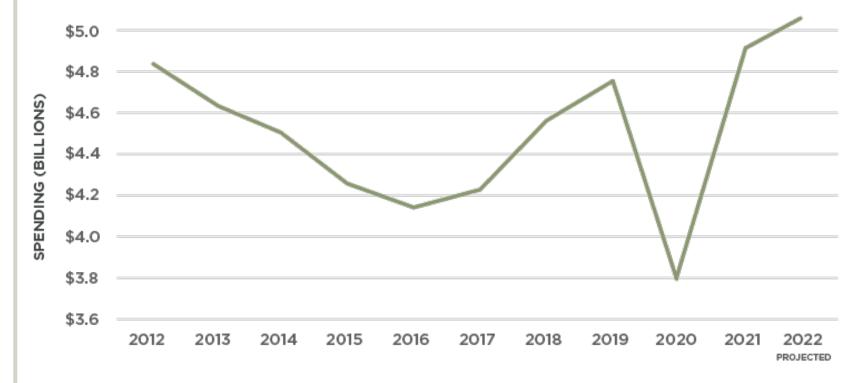
Source: West Virginia Travel Impacts, Dean Runyan Association, 2022



WEST VIRGINIA HAS NOW FULLY RECOVERED FROM COVID-19 PANDEMIC LOSSES.

Nationally, traveler spending was still lagging behind by 27% in 2021, but in WV, traveler spending rates surpassed pre-pandemic spending by 3.4%. 2022 is projected to be an even greater year.

WEST VIRGINIA TRAVELER SPENDING 2012-2022



Source: West Virginia Travel Impacts, Dean Runyan Associates 2022

GROWTH HAS BEEN WIDE SPREAD

West Virginia has seen growth in all nine travel regions. Tourism's economic impact is the highest in the state's history with visitors spending approximately \$13.6 million per day.

MINEO

\$130.7 M 1,300 JOBS

\$33.8 M 260 JOBS

\$42.8 M PLEASANTS TYLER \$64.7 H 730 JOB! PRESTON \$34.7 M 330 JOBS HAMPSHIRE HARRISON \$123.2 M 1,500 JOBS \$37.1 H 300 JOBS \$6.2 M 40 JOBS \$16.8 M \$22.7 H 250 JOBS \$62.4 H 1,050 JOBS FILMER \$83 M 80 JOBS \$55.7 H 670 JOBS ROAME MAXTON \$47 H 340 JOBS \$11.5 M 130 JOBS WEBSTER CLAY \$0.0 M \$6.5 M 30 JOBS KANAWHA \$544.6 M 3,890 JOBS \$63.5 H 490 JOBS \$144.5 M 1,330 JOBS \$15.7 H 120 JOBS KEY \$26.3 H 130 JOB GREENBRIER \$00 M 760 JOBS M - Annual travel spending in millions \$275.1 H 2,430 JOBS LOGAN \$66.6 M 400 JOBS JOBS - Tourism supported jobs RALEIGH \$173.0 M 1,720 JOBS SUMMERS \$28.4 H \$10 JOBS WYOMING \$33.8 M 180 JOBS \$10.7 H

almost heaven.

\$303.1 M 3,650 JOBS

\$16 H 170 JOBS

Source: West Virginia Travel Impacts, Dean Runyan Associates 2022




TOURISM ADVERTISING IS PAYING DIVIDENDS

Thanks to continued investment, paid media efforts continue to reach new target markets. The Almost Heaven brand is reaching more people than ever, with more than 6,023,231,920 brand impressions in 2022.

SAMPLE WEST VIRGINIA TOURISM ADS








PUBLIC-PRIVATE PARTNERSHIPS EXCEEDED \$14 MILLION

The Department of Tourism's public-private partnership fund has been used by partners to purchase more than \$14 million in advertising. This investment has supported the advertising of over 100 tourism businesses across the state since the creation of the Cooperative Advertising Program in 2017.















Through the Cooperative Advertising program, a partnership was formed with ACE Adventure Resort, Adventures on the Gorge, Visit Southern WV CVB and New River Gorge CVB, creating an innovative promotion: Kids Raft Free. In this collaboration large-scale opportunities were secured – from sweepstakes programs with the Columbus Crew, Cincinnati Reds and Pittsburgh Penguins to an exhibit sponsorship within the Cincinnati Children's Museum.



INTERNATIONAL MARKETING

The Department of Tourism partners with Brand USA and Travel South USA to promote the state to international tour operators, retail travel agents, journalists and other travel professionals. Through these partnerships, the Department of Tourism was able to attend travel shows, place advertisements through international media vendors, foster relationships with international tour operators and promote the state as a top-tier global destination.

Through Brand USA and Travel South USA, the Department of Tourism was able to continue growing the state's international presence through the below initiatives.

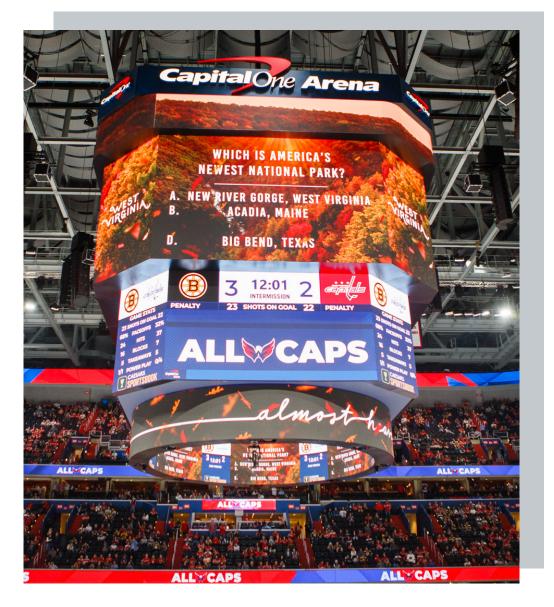
- Attended the Travel South USA Global Summit
- Welcomed Brand USA to West Virginia for a major video shoot
- Provided international marketing focused breakout sessions at the Governor's Conference on Tourism
- Attended the Travel South International Showcase
- Hosted 20 international tour operators on two familiarization tours throughout the state

Throughout 2022, the Department of Tourism provided one-on-one training sessions with more than two dozen partners interested in expanding their international marketing efforts.




STRATEGIC BRAND PARTNERSHIPS

A partnership with the Washington Capitals has provided the opportunity to reach a target audience in a new way. Through in-arena promotions, sweepstakes, radio commercials and more, the Almost Heaven brand has found a unique and successful platform.



STRATEGIC BRAND PARTNERSHIPS

This year, the Country Roads
Camper attended dozens of events
and trade shows across the country
and internationally. At events such as
the Toronto Outdoor Adventure
Show and the Washington DC Travel
& Adventure Show, West Virginia
was showcased to hundreds of
thousands of travelers.



STRATEGIC BRAND PARTNERSHIPS

The Department of Tourism partners with several events each year, and 2022 was the same. These events showcase the state's unique offerings to in-state, out-of-state and international travelers.



UCI Mountain Bike World
Cup welcomed
6,000 international
travelers to Snowshoe.



Mylan Park hosted the
2022 USA Diving National
Championship in the state-ofthe-art facility recently
constructed in Morgantown.




WEST VIRGINIA WATERFALL TRAIL

In June, the **first-ever statewide Waterfall Trail** was launched, driving traffic to 29 waterfalls across the state.







Visitors from 49 STATES



OVER 4,000 exclusive prizes shipped across the country




ALLTRAILS PARTNERSHIP

In September, a first-of-its-kind partnership with AllTrails was launched, showcasing the state's **1,500+ miles of world-class hiking trails**.







24,000 AllTrails Pro subscriptions given out to visitors from all 50 states

Over 145,000,000 media impressions

GPS MAPPING for dozens of trails across the state

WV TOURISM SOCIAL CHANNELS HAVE TAKEN OFF


The Department of Tourism continues to promote West Virginia as a four-season vacation destination across several social media platforms, generating landmark success.




Engagement up 46.3%



Link clicks up 50.5%



Web sessions from social referrals up 55.24%



Web conversations from social referrals

up 83.24%



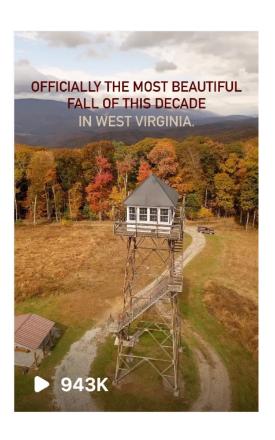
Combined social following 431,502

_almost-heaven.

^{*}Combined social following includes: Instagram, Facebook, Twitter, YouTube, Pinterest & LinkedIn

NEW SOCIAL INITIATIVES

POSTING REELS DAILY



- Social video views: up 103.8%
- Top social video:943K views

ADVERTISING ON PINTEREST



- Pinterest impressions:8.57M
- Pinterest engagement:179.88k
- Total Pinterest audience: 2.6M





WEST VIRGINIA WAS THE ONLY STATE TO BE FEATURED IN ALL MAJOR TRAVEL LISTS FOR 2022



TOP TRAVEL REGION



CONDÉ NAST BEST PLACES TO GO



TOP 10 FAMILY VACATION DESTINATION



22 OF THE USA'S MOST UNDERRATED DESTINATIONS



BEST PLACES
TO VISIT IN
2022



PRIVATE INVESTMENT REMAINS STRONG

In the past four years, the Tourism Development Act tax credit program has received more applications than in its first 14 years of existence. Recent projects and applications represent nearly \$300 million in investment in West Virginia's tourism industry.



Adventures on the Gorge • Expanded July 2022



Greenbrier Valley Aquatic Center • Opened May 2022

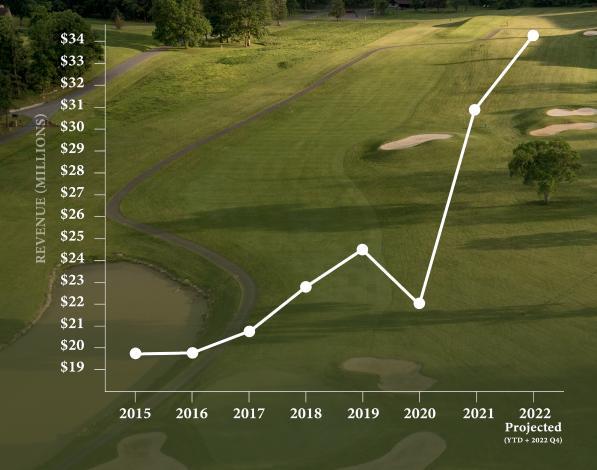


WV Botanic Garden Event Center • Opened August 2022



The Schoolhouse Hotel • Opened June 2022

STATE PARKS ANNUAL REVENUE



STATE PARKS ARE SOARING

Thanks to continued investment in the improvement of the state parks system, all previous records have been shattered. In just five years, the self-sufficiency of the state's parks has increased with 10 parks now at 95% or greater sufficiency.

This trend puts West Virginia on a path of continued growth and sustainability.

almost-heaven

STATE PARKS MAJOR IMPROVEMENTS

More than \$150 million worth of improvement projects were completed throughout West Virginia's state parks system over the past five years.



LODGE RENOVATIONS

\$35,232,996



CAMPSITE DEVELOPMENT

\$13,488,000



CACAPON'S NEW LODGE

\$32,530,366



ACTIVITY INFRASTRUCTURE

\$29,135,729



CABIN RENOVATIONS

\$24,583,500



INFRASTRUCTURE UPGRADES

\$16,524,500

TOTAL RENOVATIONS & UPGRADES \$151,295,091

_almost-heaven.

NEW TRAININGS AND RESOURCES CONTINUE TO BE OFFERED TO PARTNERS

The Governor's Conference on Tourism, held in Huntington in September of 2022, brought together more than 250 registrants, more than ever before. The conference provided attendees with opportunities to hear from experts in tourism and hospitality and encouraged meaningful networking across sectors and regions.

Throughout 2022, monthly industry training webinars were held to spread the word about tourism opportunities and to keep partners up to date on best practices from advice on applying for grants and building outdoor recreation infrastructure to tips on marketing their regions from nationally recognized experts.























THE NETWORK OF PARTNERS CONTINUES TO EXPAND

Nearly 350 new industry partners joined the Department of Tourism's industry database last year to access training, cooperative advertising, public relations assistance, guidance with funding sources and more.

The Destination Development team met with tourism businesses, ranging from new start-ups to well established resorts and outfitters, connecting them with valuable resources and acting as liaisons with other state agencies. In 2022 alone, the team met with **over 90 tourism-related businesses and entrepreneurs** about their economic development goals.

This past year, weekly standing video calls began to be offered. These sessions walked partners through exactly how to access resources online and provided a consistent opportunity for partners to talk through questions and issues with Department of Tourism staff.

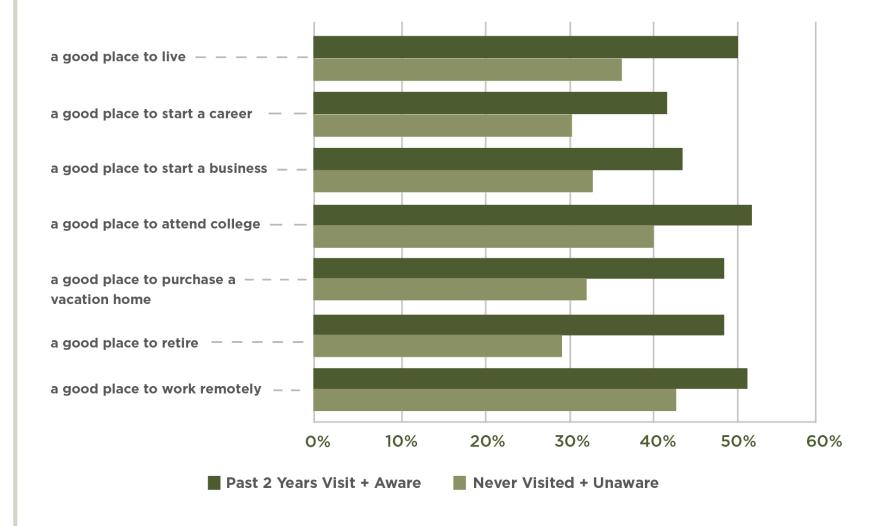






Tourism spending helps more than just the tourism industry. Research shows that travel-focused advertising improves West Virginia's image as a place to live, start a business, go to college and retire. The Almost Heaven advertising campaign creates a halo effect that improves West Virginia's image over all, not just for tourism.

Source: Longwoods International, 2021



almost heaven

STRENGTHENING THE TOURISM WORKFORCE THROUGH "TOURISM WORKS"

One of the most meaningful parts of the work of the Department of Tourism involves supporting training and education programs to bring new jobseekers into the tourism workforce and to upskill the existing workforce.

PROJECTED JOB OPENINGS

While tourism already supports 44,400 direct jobs in the state, an additional 21,000 are projected each year through 2025, including 10,000 management-level positions, with salaries approaching \$60,000

To prepare for the industry's anticipated growth, the Department of Tourism has leveraged **\$5.1 million in federal grant funds** from the US Economic Development Administration to create the "Tourism Works" program.

Source: WV Higher Education Policy Commission

almost-heaven



2022 TOURISM AND HOSPITALITY WORKFORCE NEEDS ASSESSMENT

While nearly all tourism businesses surveyed (83%) expect to see growth in employment over the next five years, nearly 40% indicate that currently no money is allotted in their budgets for employee training and they face significant issues when it comes to hiring.

Businesses surveyed also indicate they are ready and willing to hire and train West Virginians to fill these roles:

- 97.8% of respondents said many of the employees they hire are already living locally.
- 67% of respondents said they are willing to host individuals of all education levels seeking apprenticeships and training in their industries.

TOURISM WORKS PROGRAM GOALS AND ACTIVITIES

TRAIN YOUR TEAM

- Provide and coordinate customized training and certification programs for new and existing tourism businesses
- Make targeted outreach to promote the very-successful Learn & Earn workforce program to tourism industry businesses

EDUCATE OUR COMMUNITIES

Develop a widely accessible online hospitality and tourism course for West Virginians

SHAPE OUR FUTURE

- Provide tourism education to middle and high school students across the state
- Establish career pathways for high school students to begin earning credit toward future degree or certificate programs
- Create new degree and certificate programs with institutions of higher learning



LEVEL FUNDING REQUEST FOR FY2023

Revenue Source	FY 2018	FY 2019	FY 2020	FY 2021	FY 2022	FY 2023	FY 2024 Request
Lottery	\$12,115,474	\$11,357,898	\$11,540,567	\$11,540,567	\$11,540,567	\$11,652,513	\$11,786,291
Surplus		\$2,500,000	\$7,000,000		\$7,000,000		\$20,500,000
General			\$7,000,000	\$14,000,000	\$7,000,000	\$14,000,000	\$7,000,000
TOTAL	\$12,115,474	\$13,857,898	\$25,540,567	\$25,540,567	\$25,540,567	\$25,652,513	\$39,286,291

The Governor recommended an additional 20.5 million in surplus in FY 24 to promote tourism in West Virginia

Legislature appropriated an additional \$7 million in general revenue and \$7 million in surplus in FY22 to promote tourism in West Virginia. The Department of Tourism is also maximizing the state's investment by leveraging \$5.1 million in federal funds from the U.S. Economic Development Administration to create workforce and education programs.

General Revenue Appropriation	Total	
Brand Promotion	\$3,000,000	
Public Relations	\$1,500,000	
Events & Sponsorships	\$500,000	
Industry Development	\$500,000	
State Parks & Recreation Advertising	\$1,500,000	
TOTAL	\$7,000,000	

Maintaining level marketing funding for FY23 will be critical to further growth in the state's tourism

BECHTEL SUMMIT REVENUE

In compliance with §11-3-9(h)(7)(A) and §11-3-9(h)(11), the Department of Tourism has received three deposits into the Tourism Promotion Fund from revenue generated at the Bechtel Summit Reserve since 2015.

The funds were used to assist with marketing of the 2021 Spartan Race at the Bechtel Summit. In the past 5 years, the event has attracted more than 40,000 annual attendees and generated a significant boost for the local economy.

Date	Amount		
7/1/17 - 6/30/18	\$321.85		
7/1/18 - 6/30/19	\$555.74		
7/1/19 - 6/30/20	\$638.87		
7/1/20 - 6/30/21	\$416.92		
7/1/21 - 6/30/22	\$952.14		
TOTAL	\$2,885.52		