

STATE OF

WEST VIRGINIA

EXECUTIVE BUDGET GENERAL AND LOTTERY FUNDS

WWW.BUDGET.WV.GOV

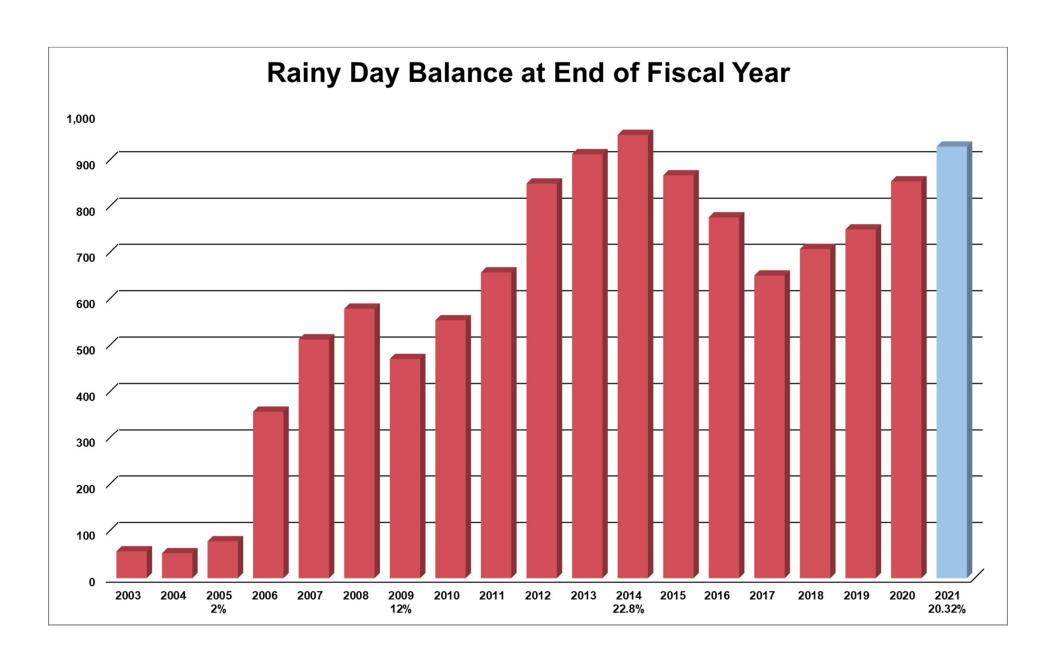
JIM JUSTICE GOVERNOR



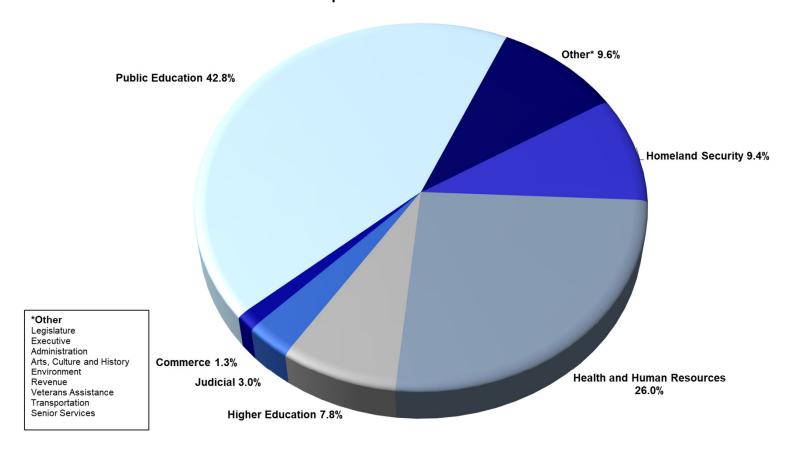
FISCAL YEAR 2022

State of West Virginia - Executive Budget

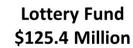
- Challenging budget years in FY 2017 FY 2021 (except FY 2019 revenues were significantly higher than estimated)
 - o COVID-19
- Despite a less active economy due to COVID-19 restrictions, FY 2021 revenues are still above estimate at the end of January 2021.
- FY 2021 Lottery and Excess Lottery FYTD revenues are running about 9.5% ahead of December 31, 2020 FYTD estimates.
- Ended FY 2020 with a General Revenue surplus of \$28 million, with \$14 million transferred to Rainy Day, \$6.0 million to fund General Revenue Surplus Section appropriations in the FY 2021 Budget Bill and \$8.1 million available and proposed for supplemental appropriation.
- FY 2021 General Revenue cash flow remains strong we continue to pay our bills on time.
- The FY 2022 General Revenue Estimate is noticeably less than the current fiscal year estimate.
- FY 2022 General Revenue Estimate of \$4,569,616,000 vs. FY 2021 General Revenue Estimate was \$4,574,514,000.
- FY 2022 Total General, Lottery and Excess Lottery of \$4,920,306 vs FY 2020 total of 4,977,579.
- Governor recommends a balanced FY 2022 budget.
- PEIA fully funded with no programmatic changes.
- No Rainy-Day funds are used to balance FY 2022.
- Rainy Day funds continue to be among the best in the country over \$930 million as of January 31, 2021,
- FY 2022 proposed expenditures are relatively flat with few improvements.
- 100% of Required Retirement Contributions are funded in the FY 2021 budget.
- Includes Governor's commitment to fund a Veterans' Nursing Home in Beckley, WV
 - o A one-time FY 2022 budget bill appropriation of \$7 million.
 - o A one-time Surplus General Revenue supplemental appropriation of \$8.5 million.
- Includes \$2 million additional funding for Senior Nutrition to maintain current increased service levels.
- Includes 15 million additional funding for the Milton Flood Wall.

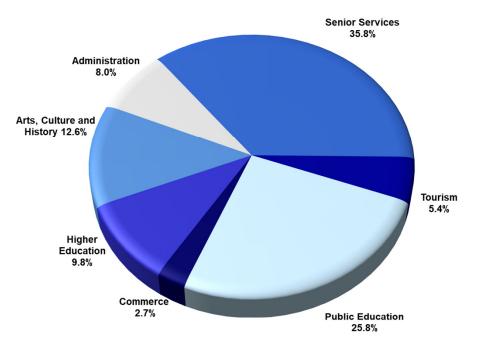


General Revenue Fund Recommended Appropriations Fiscal Year 2022 \$4.569 Billion

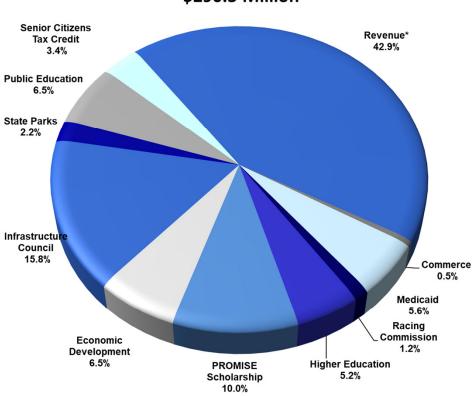


Lottery Funds Recommended Appropriations Fiscal Year 2022 \$415.7 Million



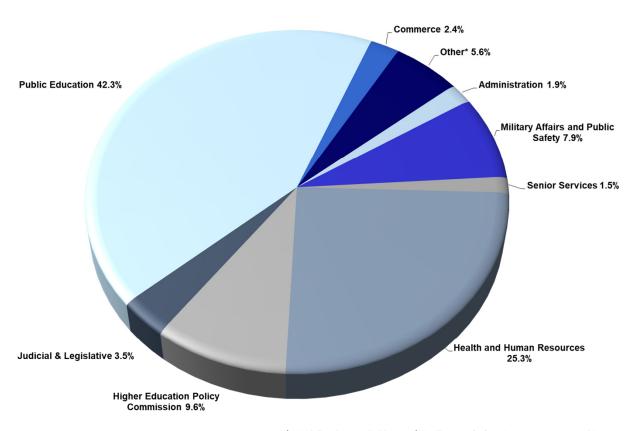


Excess Lottery Fund \$290.3 Million



^{*} Includes \$65,000,000 transfer to General Revenue Fund

Total Recommended Appropriations General, Lottery, and Excess Lottery Fiscal Year 2022 \$4.920 Billion*



 $^{^*}$ \$4.920 billion does not double count \$65 million transfer from Excess Lottery to General Revenue.

Governor's Recommendations FY 2022

| | | (1) Adjusted | | | (4) Governor's | | | | | |
|-------------------------------------|-----------------|-----------------|-------------|---|-------------------|---|--|--|--|--|
| | | Base | (2) | (3) | Recommendation | | | | | |
| DEPARTMENT / Agency Description | Fund | FY 2021 | Adjustments | Improvements | FY 2022 | Adjustments / Improvements Explanation | | | | |
| | GENERAL REVENUE | | | | | | | | | |
| LEGISLATURE | | | | | | | | | | |
| Senate | 0165 | \$5,952,206 | | | \$5,952,206 | | | | | |
| House of Delegates | 0170 | 9,404,031 | | | 9,404,031 | | | | | |
| Joint Expenses/Claims against State | 0175 | 10,638,036 | 3,077,421 | 1,000,000 | 14,715,457 | \$3,077,421 adjusted to meet claims amount of \$4,475,000; \$1,000,000 as requested | | | | |
| Subtotal | | 25,994,273 | 3,077,421 | 1,000,000 | 30,071,694 | requested | | | | |
| JUDICIAL | | | | | | | | | | |
| Supreme Court | 0180 | 135,499,000 | (31,000) | 3,901,000 | 139,369,000 | (\$31,000) for Judges Retirement System | | | | |
| EXECUTIVE | | ,, | , , , , , , | ,,,,,,,,,,,,,,,,,,,,,,,,,,,,,,,,,,,,,,, | | | | | | |
| Office of the Governor | 0101 | 6,312,986 | | | 6,312,986 | | | | | |
| Custodial Fund | 0102 | 569,451 | | | 569,451 | | | | | |
| Governor's Civil Contingent Fund | 0105 | 14,000,000 | | 9,000,000 | 23,000,000 | \$6,000,000 FY2021 surplus, backed out of FY2022 Base; and improvement of \$15,000,000 included. \$15,000,000 with \$8,000,000 is the \$23,000,000. | | | | |
| State Auditor's Office | 0116 | 2,823,095 | | | 2,823,095 | | | | | |
| State Treasurer's Office | 0126 | 3,635,352 | (200,000) | | 3,435,352 | (\$200,000) as requested | | | | |
| Department of Agriculture | 0131 | 12,500,083 | | | 12,500,083 | | | | | |
| WV Conservation Agency | 0132 | 11,023,235 | | | 11,023,235 | | | | | |
| Meat Inspection | 0135 | 757,725 | | | 757,725 | | | | | |
| Agricultural Awards | 0136 | 54,250 | | | 54,250 | | | | | |
| Agricultural Land Protection Auth. | 0607 | 100,497 | | | 100,497 | | | | | |
| Attorney General | 0150 | 4,953,457 | | | 4,953,457 | | | | | |
| Secretary of State | 0155 | 957,594 | | | 957,594 | | | | | |
| State Election Commission | 0160 | 7,508 | | | 7,508 | | | | | |
| Subtotal | | 57,695,233 | (200,000) | 9,000,000 | 66,495,233 | | | | | |
| ADMINISTRATION | | | | | | | | | | |
| Office of the Secretary | 0186 | 15,740,252 | | | 15,740,252 | | | | | |
| Public Employees Insurance Agency | 0200 | 21,000,000 | | | 21,000,000 | | | | | |
| Division of Finance | 0203 | 753,000 | | | 753,000 | | | | | |
| General Services Division | 0230 | 27,769,219 | | | 27,769,219 | | | | | |
| Purchasing Division | 0210 | 1,064,477 | | | 1,064,477 | | | | | |
| Comm. on Uniform State Laws | 0214 | 45,550 | | | 45,550 | | | | | |
| Grievance Board | 0220 | 1,124,712 | | | 1,124,712 | | | | | |
| Ethics Commission | 0223 | 719,844 | | | 719,844 | | | | | |
| Public Defender Services | 0226 | 34,485,646 | | | 34,485,646 | | | | | |
| Comm. Purchase from Handicapped | 0233 | 4,055 | | | 4,055 | | | | | |
| Prosecuting Attorneys Institute | 0557 | 246,653 | | | 246,653 | | | | | |
| Real Estate Division | 0610 | 831,866 | | | 831,866 | | | | | |
| Travel Management | 0615 | 1,260,842 | | | 1,260,842 | | | | | |
| Subtotal | | 105,046,116 | 0 | 0 | 105,046,116 | | | | | |

| | | (4) | | | (4) | |
|-------------------------------------|-----------|-----------------|--------------|--------------|-------------------|--|
| | | (1) Adjusted | | | (4) Governor's | |
| | | Base | (2) | (3) | Recommendation | |
| DEPARTMENT / Agency Description | Fund | FY 2021 | | Improvements | FY 2022 | |
| COMMERCE | | | | - | | |
| Office of the Secretary | 0606 | 1,107,461 | 163,817 | | 1,271,278 | \$163,817 as Commerce adjusted |
| Tourism Office | 0246 | 14,000,000 | (14,000,000) | | 0 | Move and redesignate Office of Tourism as Department of Tourism. |
| Forestry | 0250 | 3,422,658 | 10,000 | 2,100,000 | 5,532,658 | \$10,000 as Commerce adjusted; 2,100,000 to replace funds due to projected loss of revenue from State Forest Timber sales. |
| Geological & Economic Survey | 0253 | 2,917,247 | 10,000 | | 2,927,247 | \$10,000 as Commerce adjusted. |
| Development Office | 0256 | 15,163,525 | (15,163,525) | | 0 | Move and redesignate Development Office as Department of Economic Development. |
| Division of Labor | 0260 | 1,843,176 | | | 1,843,176 | |
| Division of Natural Resources | 0265 | 23,248,350 | 25,000 | | 23,273,350 | |
| Miners' Health, Safety & Training | 0277 | 11,525,820 | (75,000) | | 11,450,820 | |
| Bd of Coal Mine Health & Safety | 0280 | 355,599 | | | 355,599 | |
| WorkForce WV | 0572 | 59,363 | | | 59,363 | |
| Division of Energy | 0612 | 1,244,267 | (1,244,267) | | 0 | |
| Division of Rehabilitation Services | 0310 | 14,886,464 | | | 14,886,464 | |
| Subtotal | | 89,773,930 | (30,273,975) | 2,100,000 | 61,599,955 | |
| TOURISM | | | | | | |
| Office of the Secretary | 0246 | | 14,000,000 | | 14,000,000 | Move and redesignate Office of Tourism as Department of Tourism. |
| ECONOMIC DEVELOPMENT | | | | | | |
| Office of Secretary | 0256 | 0 | 15,029,708 | 5,000,000 | | \$15,163,525 move from Development Office; (\$133,817) made in Commerce adjustment; \$5,000,000 improvement |
| Office of Energy | 0612 | 0 | 1,244,267 | | 1,244,267 | Office of Energy organized within the Development Office, moved to new Department of Economic Development. |
| Subtotal | | 0 | 16,273,975 | 5,000,000 | 21,273,975 | |
| EDUCATION | | | | | | |
| School Lunch Program | 0303 | 2,466,907 | | | 2,466,907 | |
| State Department of Education | 0313 | 95,209,981 | 23,281,798 | | 118,491,779 | \$4,526,005 moved from Lottery Revenue fund 3951 to General Revenue |
| | | | | | | funding; \$1,719,000 for Teachers' Retirement Savings Realized based on actuarial calculations; (\$119,087) for Allowance for County Transfer; |
| | | | | | | \$17,710,000 for Increased Enrollment; (\$554,102) Alternative Education |
| | | | | | | Programs and Safe Schools funding (cameras) |
| Aid for Exceptional Children | 0314 | 32,223,599 | 199,494 | | 32,423,093 | Statutory Adjustments |
| State Aid to Schools | 0317 | 1,839,571,303 | (89,609,367) | | 1,749,961,936 | \$(12,061,000) for Teachers' Retirement System based on actuarial estimates; (5,859,000) for Retirement Systems-Unfunded Liability; and (\$20,000,000) due |
| Vocational Division | 0390 | 37,269,034 | 309,265 | | 37,578,299 | to funding from State Debt Reduction Fund |
| Schools for the Deaf & the Blind | 0320 | 14,677,888 | 309,203 | | 14,677,888 | |
| Subtotal | | 2,021,418,712 | (65,818,810) | 0 | 1,955,599,902 | |
| DEPARTMENT OF ARTS, CULTURE, AN | D HISTORY | | (00,010,010) | | 1,000,000,002 | |
| Culture and History | 0293 | 5,275,381 | | | 5,275,381 | |
| Library Commission | 0296 | 1,640,790 | | | 1,640,790 | |
| Educational Broadcasting Authority | 0300 | 3,830,691 | | | 3,830,691 | |
| Subtotal | | 10,746,862 | 0 | 0 | 10,746,862 | |

| | | (1) Adjusted | | | (4) Governor's | |
|--|------|---------------------------------|--------------|--------------|---------------------------------|--|
| | | Base | (2) | (3) | Recommendation | |
| DEPARTMENT / Agency Description | Fund | FY 2021 | | Improvements | FY 2022 | Adjustments / Improvements Explanation |
| ENVIRONMENTAL PROTECTION | | | • | • | | |
| Environmental Quality Board | 0270 | 113,483 | | | 113,483 | |
| Environmental Protection | 0273 | 6,498,479 | | | 6,498,479 | |
| Air Quality Board | 0550 | 76,053 | | | 76,053 | |
| Subtotal | 0000 | 6,688,015 | 0 | 0 | 6,688,015 | |
| HEALTH AND HUMAN RESOURCES | | .,, | | | .,, | |
| Office of Secretary | 0400 | 667,244 | | | 667,244 | |
| Division of Health | 0407 | 90,946,744 | (17,932,803) | | 73,013,941 | Transferred into FY 2021 for COVID testing. Reduced back to base for FY2022. |
| Division of Health | 0525 | 222.693.154 | | 2,640,000 | 225,333,154 | Improvemenst for Adult Mental Health Group Home facilities and Forensic |
| Division of Ficular | 0020 | 222,000,104 | | 2,040,000 | 220,000,104 | Group Homes. |
| Division of Health | 0561 | 647,500 | | | 647,500 | |
| Human Rights Commission | 0416 | 1,419,645 | | | 1,419,645 | |
| Human Services | 0403 | 841,628,157 | 43,383,092 | | 885,011,249 | Medical Services |
| Subtotal | | 1,158,002,444 | 25,450,289 | 2,640,000 | 1,186,092,733 | |
| HOMELAND SECURITY | | | | | | |
| Office of the Secretary | 0430 | 3,853,843 | | | 3,853,843 | |
| Parole Board | 0440 | 1,386,282 | | | 1,386,282 | |
| Homeland Security/Emerg. Mgmt. | 0443 | 6,149,915 | | | 6,149,915 | |
| Corrections Central Office | 0446 | 578,977 | | | 578,977 | |
| Correctional Units | 0450 | 238,721,691 | | | 238,721,691 | |
| WV State Police | 0453 | 115,035,475 | 613,333 | | 1 1 | Trooper Retirement |
| Fire Commission | 0436 | 64,021 | | | 64,021 | |
| Justice and Community Services | 0546 | 10,466,605 | | | 10,466,605 | |
| Juvenile Services | 0570 | 45,041,897 | | | 45,041,897 | |
| Protective Services Division Division of Administrative Services | 0585 | 3,579,704 | | | 3,579,704 | |
| Subtotal | 0619 | 2,611,255 427,489,665 | 613,333 | 0 | 2,611,255 428,102,998 | |
| REVENUE | | 421,403,003 | 013,333 | • | 420,102,330 | |
| Secretary of Revenue | 0465 | 614,099 | | | 614,099 | |
| Tax Division | 0403 | 29,239,291 | | | 29,239,291 | |
| State Budget Office | 0595 | 923,591 | | | 923,591 | |
| Office of Tax Appeals | 0593 | 553,445 | | | 553,445 | |
| Athletic Commission | 0523 | 36,811 | | | 36,811 | |
| Subtotal | 0020 | 31,367,237 | 0 | 0 | 31,367,237 | |
| TRANSPORTATION | | 21,221,231 | · | • | 0.,00.,201 | |
| State Rail Authority | 0506 | 4,920,894 | | | 4,920,894 | |
| Public Transit | 0510 | 2,262,989 | | | 2,262,989 | |
| Aeronautics Commission | 0582 | 820,117 | | | 820,117 | |
| | 0382 | , | _ | - | | |
| Subtotal | | 8,004,000 | 0 | 0 | 8,004,000 | |

| | | (1) Adjusted | | | (4) Governor's | |
|--|--------|-----------------|--------------|--------------|-------------------|--|
| | | Base | (2) | (3) | Recommendation | |
| DEPARTMENT / Agency Description | Fund | FY 2021 | | Improvements | FY 2022 | Adjustments / Improvements Explanation |
| VETERANS' ASSISTANCE | | | | | | |
| Veterans' Affairs | 0456 | 10,748,094 | (200,740) | 7,000,000 | 17,547,354 | \$7,000,000 for new Beckley Veteran's Center |
| Veterans' Home | 0460 | 1,263,855 | 200,740 | | | \$200,740 realignment between funds for Veterans' Outreach Program |
| Subtotal | | 12,011,949 | 0 | 7,000,000 | 19,011,949 | |
| SENIOR SERVICES | | | | | | |
| Senior Services | 0420 | 29,950,955 | 0 | 0 | 29,950,955 | |
| HIGHER EDUCATION | | | | | | |
| Council for C&T College Education | 0596 | 15,792,838 | | | 15,792,838 | |
| Mountwest C&T College | 0599 | 6,489,307 | | | 6,489,307 | |
| New River C&T College | 0600 | 5,864,886 | | | 5,864,886 | |
| Pierpont C&T College | 0597 | 7,820,129 | | | 7,820,129 | |
| Blue Ridge C&T College | 0601 | 7,830,842 | | | 7,830,842 | |
| WVU at Parkersburg | 0351 | 10,319,284 | | | 10,319,284 | |
| Southern WV C&T College | 0380 | 8,241,823 | | | 8,241,823 | |
| WV Northern C&T College | 0383 | 7,285,825 | | | 7,285,825 | |
| Eastern WV C&T College | 0587 | 2,179,912 | | | 2,179,912 | |
| BridgeValley C&T College | 0618 | 8,098,811 | | | 8,098,811 | |
| HEPC-Administration | 0589 | 74,029,892 | | | 74,029,892 | |
| WVNET | 0551 | 1,747,826 | | | 1,747,826 | |
| WVU-School of Medicine | 0343 | 20,946,037 | | | 20,946,037 | |
| West Virginia University | 0344 | 110,742,558 | | | 110,742,558 | |
| Marshall University-School of Medicine | 0347 | 13,648,213 | | | 13,648,213 | |
| Marshall University | 0348 | 49,282,632 | | | 49,282,632 | |
| WV School of Osteopathic Medicine | 0336 | 9,596,404 | | | 9,596,404 | |
| Bluefield State College | 0354 | 6,383,221 | | | 6,383,221 | |
| Concord University | 0357 | 10,476,415 | | | 10,476,415 | |
| Fairmont State University | 0360 | 18,600,341 | | | 18,600,341 | |
| Glenville State College | 0363 | 6,446,942 | | | 6,446,942 | |
| Shepherd University | 0366 | 12,683,829 | | | 12,683,829 | |
| West Liberty University | 0370 | 9,102,662 | | | 9,102,662 | |
| West Virginia State University | 0373 | 14,292,704 | | | 14,292,704 | |
| Subtotal | | 437,903,333 | 0 | 0 | 437,903,333 | · |
| MISCELLANEOUS BOARDS AND COMMI | SSIONS | | | | | |
| Adjutant General - State Militia | 0433 | 17,634,268 | | | 17,634,268 | |
| Adjutant General - Military Fund | 0605 | 157,775 | | | 157,775 | |
| Subtotal | | 17,792,043 | 0 | 0 | 17,792,043 | |
| TOTAL GENERAL REVENUE | | 4,575,383,767 | (36,908,767) | 30,641,000 | 4,569,116,000 | |

| | | (1) Adjusted | | | (4) Governor's | | | |
|------------------------------------|------|-----------------|-------------|--------------|-------------------|---|--|--|
| | | Base | (2) | (3) | Recommendation | | | |
| DEPARTMENT / Agency Description | Fund | FY 2021 | | Improvements | FY 2022 | | | |
| | | | | LOTTERY | 1 | | | |
| ADMINISTRATION | | | | | | | | |
| Education, Arts, Sciences and | | | | | | | | |
| Tourism Debt Service Fund | 2252 | 10,000,000 | | | 10,000,000 | | | |
| COMMERCE | | | | | | | | |
| Tourism | 3067 | 6,732,425 | | | 6,732,425 | | | |
| Division of Natural Resources | 3267 | 3,443,151 | | | 3,443,151 | | | |
| EDUCATION | | | | | | | | |
| State Department of Education | 3951 | 18,883,375 | (4,526,005) | | 14,357,370 | Funding moved to General Revenue Fund 0313 | | |
| School Building Authority | 3963 | 18,000,000 | | | 18,000,000 | | | |
| ARTS, CULTURE, AND HISTORY | | | | | | | | |
| Culture and History | 3534 | 4,115,157 | | 151,005 | | State match for federal grants: competitve arts, historic preservation program, and Save the Music. | | |
| Library Commission | 3559 | 11,513,700 | | | 11,513,700 | | | |
| SENIOR SERVICES | | | | | | | | |
| Bureau of Senior Services | 5405 | 42,856,387 | | 2,000,000 | 44,856,387 | Seniors Nutrition Program | | |
| HIGHER EDUCATION POLICY COMMISSION | | | | | | | | |
| Community & Technical College | 4908 | 5,000,000 | | | 5,000,000 | | | |
| Higher Education Policy Comm. | 4925 | 3,018,744 | | | 3,018,744 | | | |
| West Virginia University | 4185 | 3,646,625 | | | 3,646,625 | | | |
| Marshall-School of Medicine | 4896 | 598,436 | | | 598,436 | | | |
| TOTAL LOTTERY | | 127,808,000 | (4,526,005) | 2,151,005 | 125,433,000 | | | |

| | | (1) | | | (4) | | | | |
|-------------------------------------|------|-------------|-----|--------------|----------------|--|--|--|--|
| | | Adjusted | | | Governor's | | | | |
| | | Base | (2) | (3) | Recommendation | | | | |
| DEPARTMENT / Agency Description | Fund | FY 2021 | - | Improvements | FY 2022 | Adjustments / Improvements Explanation | | | |
| EXCESS LOTTERY | | | | | | | | | |
| COMMERCE | | | | | | | | | |
| Division of Natural Resources | 3277 | 1,505,000 | | | 1,505,000 | | | | |
| EDUCATION | | | | | | | | | |
| School Building Authority (Bond) | 3514 | 19,000,000 | | | 19,000,000 | | | | |
| HEALTH AND HUMAN RESOURCES | | | | | _ | | | | |
| Div. of Human Services | 5365 | 16,302,960 | | | 16,302,960 | | | | |
| REVENUE | | | | | | | | | |
| Lottery CommGeneral Purpose | 7206 | 65,000,000 | | | 65,000,000 | | | | |
| Lottery CommRefundable Credit | 7207 | 10,000,000 | | | 10,000,000 | | | | |
| Lottery CommSty Fnds/Purposes | 7213 | 61,022,040 | | | 61,022,040 | | | | |
| Racing Commission | 7308 | 2,000,000 | | | 2,000,000 | | | | |
| HIGHER EDUCATION POLICY COMMISSION | ON | | | | | | | | |
| PROMISE Scholarship | 4295 | 29,000,000 | | | 29,000,000 | | | | |
| Improvement Fund (Bond) | 4297 | 15,000,000 | | | 15,000,000 | | | | |
| MISCELLANEOUS BOARDS & COMMISSIONS | | | | | | | | | |
| Water Development Authority | 3390 | 46,000,000 | | | 46,000,000 | | | | |
| Economic Development Auth (Bond) | 9065 | 19,000,000 | | | 19,000,000 | | | | |
| Cacapon and Beech Fork Debt Service | 9067 | 2,032,000 | | | 2,032,000 | | | | |
| State Parks Lottery Debt Service | 9068 | 4,395,000 | | | 4,395,000 | | | | |
| TOTAL EXCESS LOTTERY | | 290,257,000 | 0 | 0 | 290,257,000 | | | | |